

Ministry of Health and Sports (Myanmar) Department of Public Health Central Epidemiology Unit

(19 August 2020)

Coronavirus Disease 2019 (COVID-19)
Situation Report - 134

Data as reported by States ar

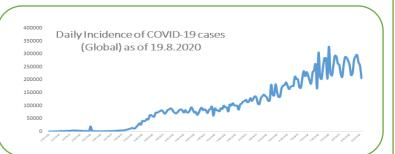
Data as reported by States and Regions by 6:00 AM MST 18 August 2020

Global Situation (WHO situation report - 211) data as of 14:30 MST 18 August 2020

Confirmed cases 21,756,357

Deaths 771,635

Case Fatality Rate
3.5 %



Myanmar Situation

Total Tested **139,514**

Confirmed Cases 379

Negative

139,135

Recovered 333

87.9% of Confirmed cases

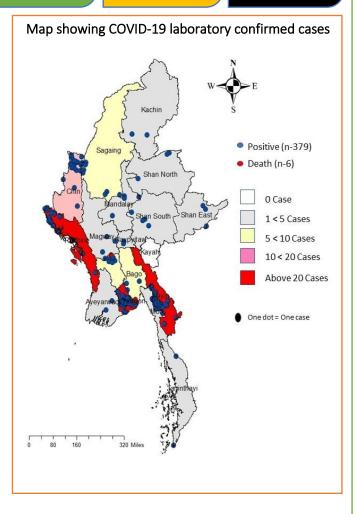
Active 40

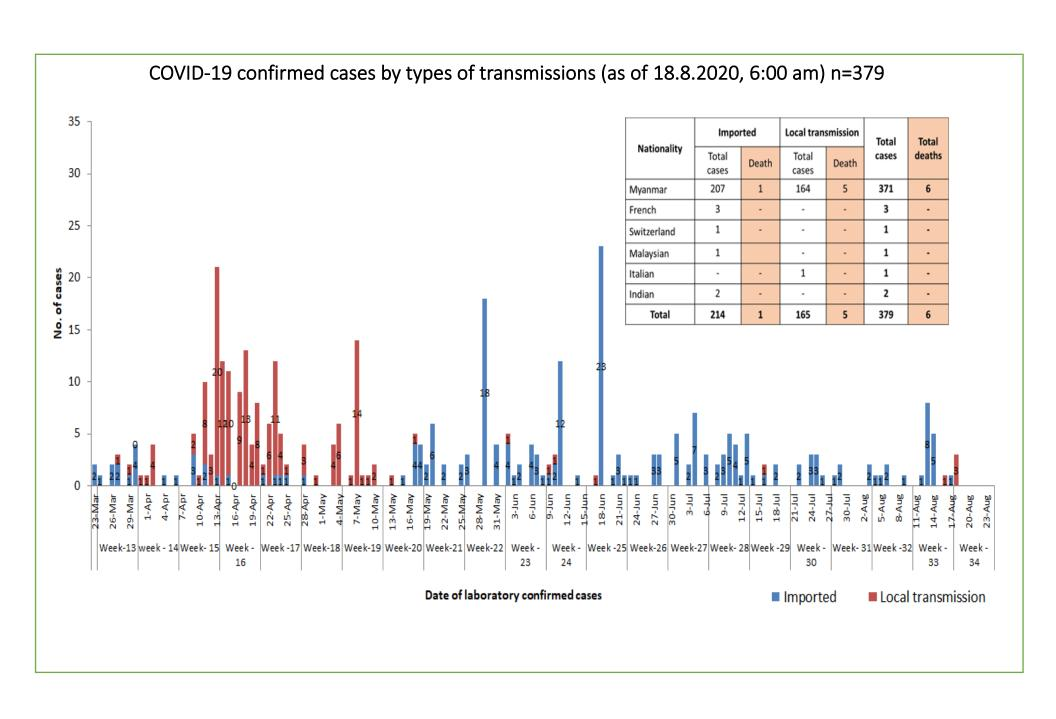
10.6% of Confirmed cases

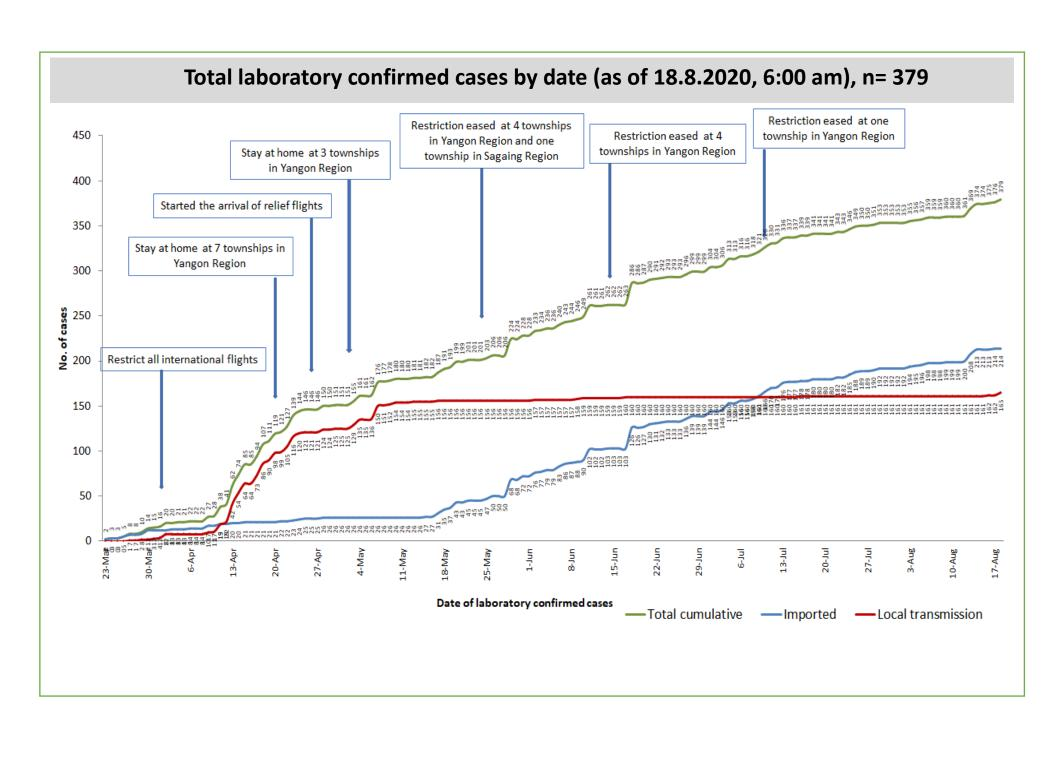
Death 6

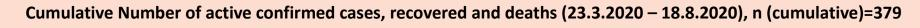
1.6% of Confirmed cases

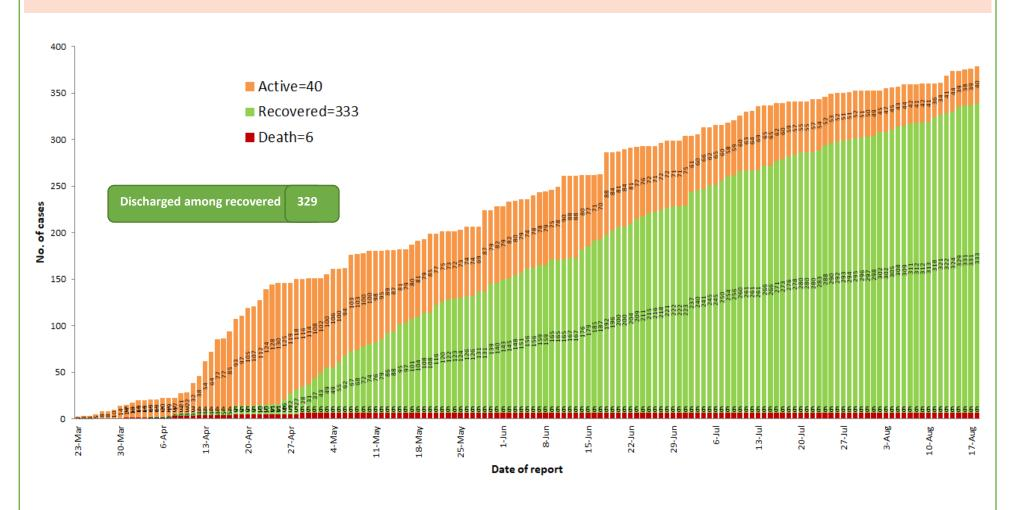
No	State/Region	COVID –19 Confirmed case	Recovered	Deaths
1	Yangon	268 231(2 New)		5
2	Kayin	29	29	-
3	Rakhine	20(3 New)	16	-
4	Chin	17	3	-
5	Sagaing	9	9	-
6	Bago	9	8	1
7	Shan (South)	4	4	-
8	Mandalay	4	4	-
9	Shan (East)	3	3	-
10	Shan (North)	3	3	-
11	Magway	3	3	-
12	Naypyitaw	2	2	-
13	Ayeyarwaddy	2	2	-
14	Kachin	2	2	-
15	Mon	2	2	-
16	Thanintharyi	2 2		-
17	Kayah	-	-	-
Total		379(3 New)	333(2 New)	6



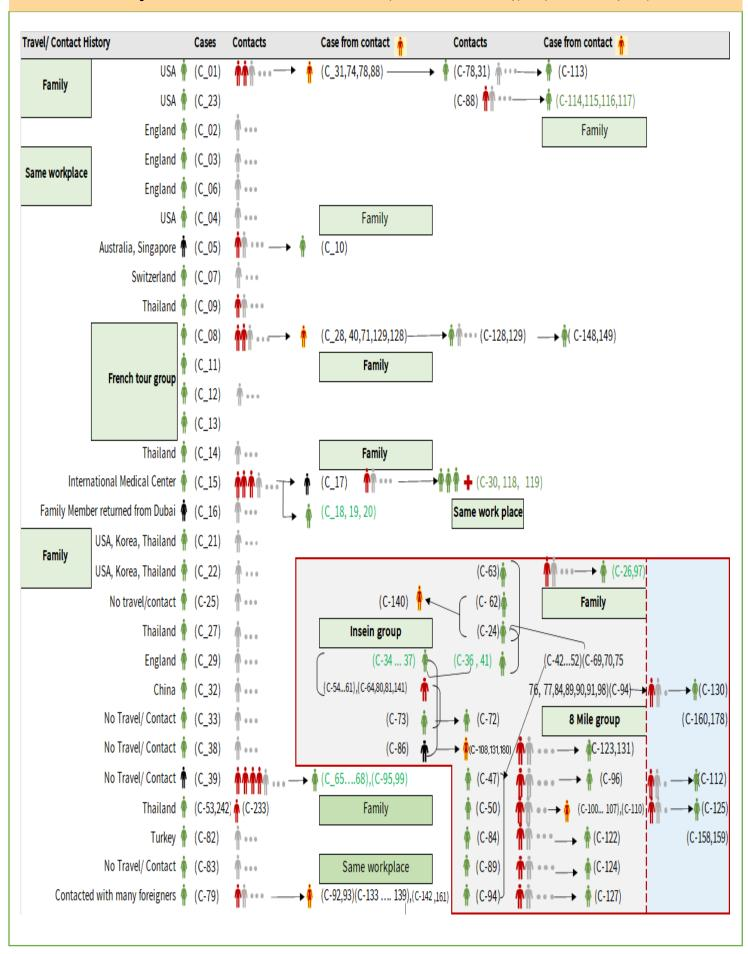









Summary of COVID-19 confirmed cases (as of 18.8.2020), n (contacts)= 5,939



Summary of COVID-19 confirmed cases (as of 18.8.2020), n (contacts)= 5,939



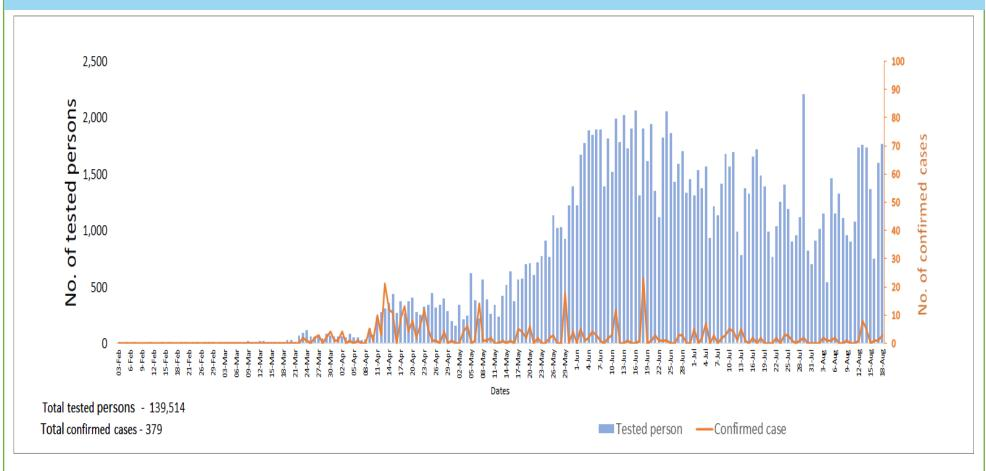
Summary of current situation							
Туре	New (17.8.2020-18.8.2020)	Total (on 18.8.2020)					
Suspected and Person Under Investigation (PUI)	19	116					
Hospital Quarantine	10	43					
Facility Quarantine	893	19,776					

Person under Investigation (PUI) by State/Region hospitals (31.1.2020 – 18.8.2020) n= 7,117

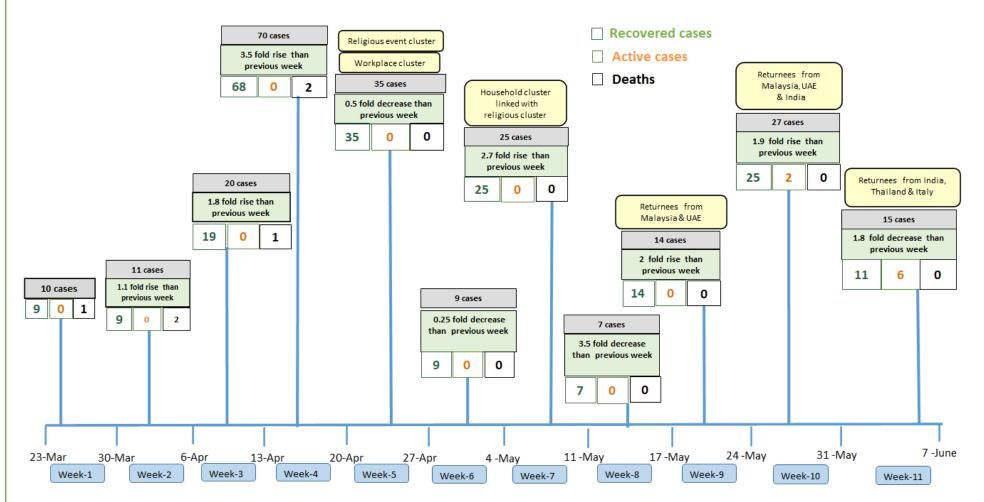
No. of Facility Quarantine sites and Quarantined people on 18.8.2020

No.	State/Region	PUI	No.	State/Region	No. of facilities	Total no. of quarantine
1	Yangon	3545	1	Yangon	67	4549
2	Mandalay	1480	2	Mon	254	2699
3	Kayin	340	3	Kayin	385	2455
4	Mon	289	4	Bago	187	2447
5	Shan (N)	255	5	Tanintharyi	189	1648
6	Magway	227	6	Magway	407	1216
7	Bago	181	7	Mandalay	69	977
8	Shan (E)	130	8	Sagaing	168	905
9	Shan (S)	106	9	Rakhine	215	663
10	Ayeyarwaddy	104	10	Shan South	80	611
11	Sagaing	90	11	Ayeyarwaddy	73	542
12	Kayah	81	12	Kachin	93	447
13	Thanintharyi	80	13	Naypyitaw	3	314
14	Rakhine	71	14	Shan North	265	110
15	Naypyitaw	65	15	Kayah	18	88
16	Kachin	43	16	Chin	18	58
17	Chin	30	17	Shan East	7	47
Total		7,117	Total		2,498	19,776



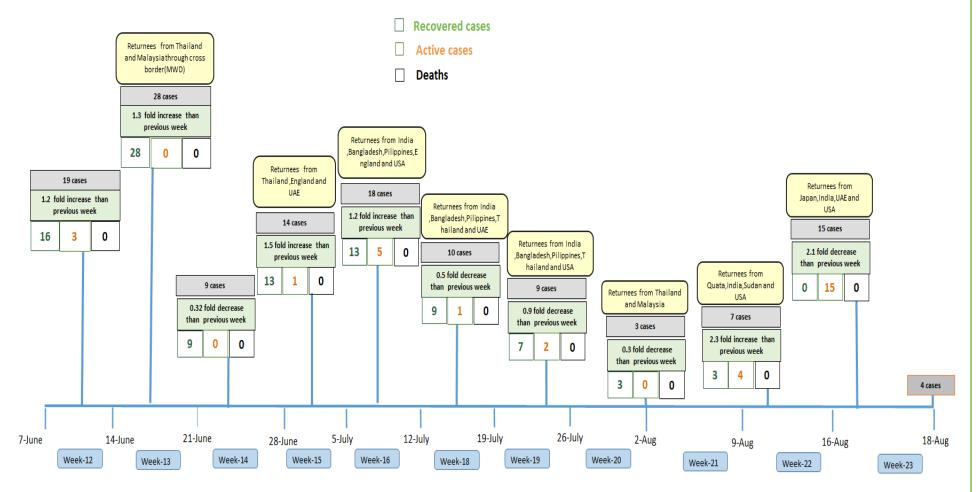


Summary of new confirmed cases detection after first two cases (as of 18.8.2020)



- Confirmed cases were detected as a peak in the 4th week after first confirmed cases due to the religious event cluster.
- Confirmed cases were decreased but still raised than the first 3 weeks due to the religious event cluster and workplace cluster.
- There were an increased in numbers of cases in the 7th week after the first two cases due to the household cluster linked with a religious cluster.
- Confirmed cases were detected by a nearly two-fold rise in the 9th and 10th weeks after the first two cases because of returnees coming back by relief flights.

Summary of new confirmed cases detection after first two cases (as of 18.8.2020)



- Confirmed cases were detected as a peak in the 4th week after first confirmed cases due to the religious event cluster.
- Confirmed cases were decreased but still raised than the first 3 weeks due to the religious event cluster and workplace cluster.
- There were an increased in numbers of cases in the 7th week after the first two cases due to the household cluster linked with a religious cluster.
- Confirmed cases were detected by a nearly two-fold rise in the 9th and 10th weeks after the first two cases because of returnees coming back by relief flights.

Timeline of Preparedness and Response to COVID-19 in Myanmar (as of 18.8.2020)

