

Ministry of Health and Sports (Myanmar) Department of Public Health Central Epidemiology Unit

(5 August 2020)

Situation Report - 120

Coronavirus Disease 2019 (COVID-19)

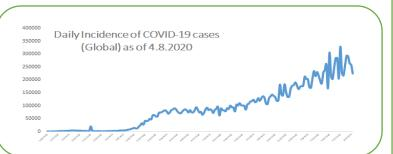
Data as reported by States and Regions by 8:30 PM MST 4 August 2020

Global Situation (WHO situation report - 197) data as of 14:30 MST 4 August 2020

Confirmed cases 18,142,718

Deaths 691,013

Case Fatality Rate
3.8 %



Myanmar Situation

Total Tested

120,832

Confirmed Cases 356

Negative

120,476

Recovered 305

85.6% of Confirmed cases

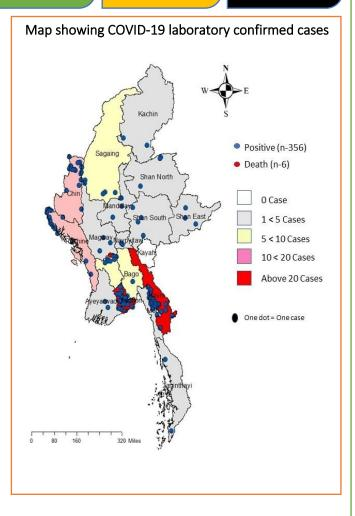
Active 45

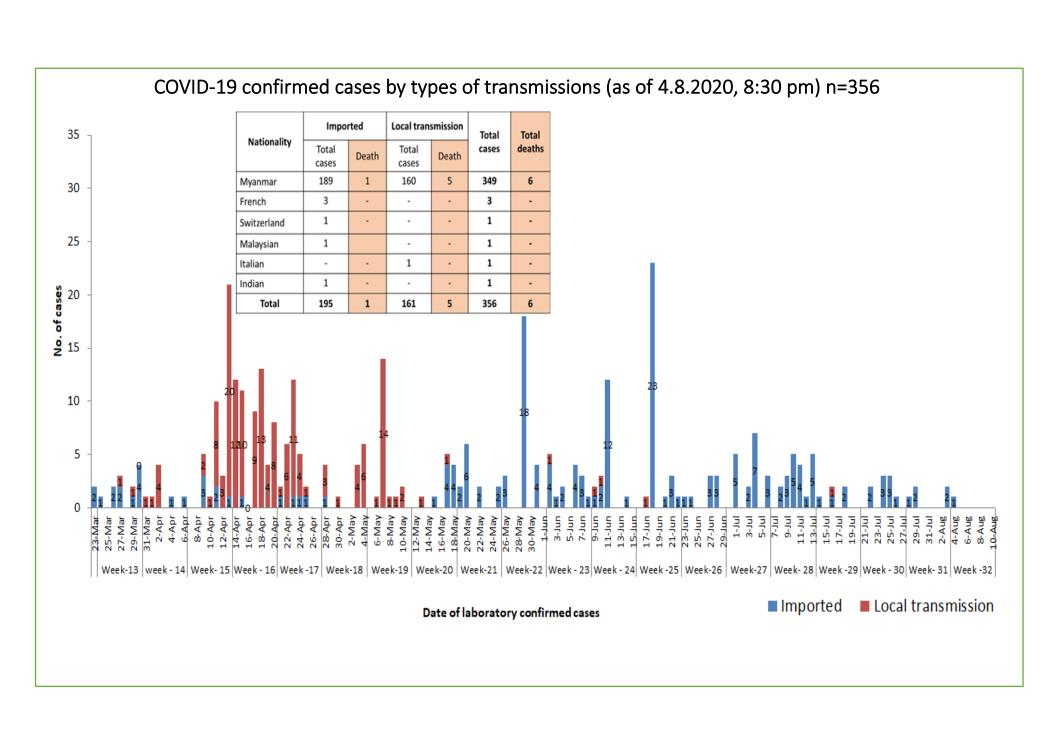
12.6% of Confirmed cases

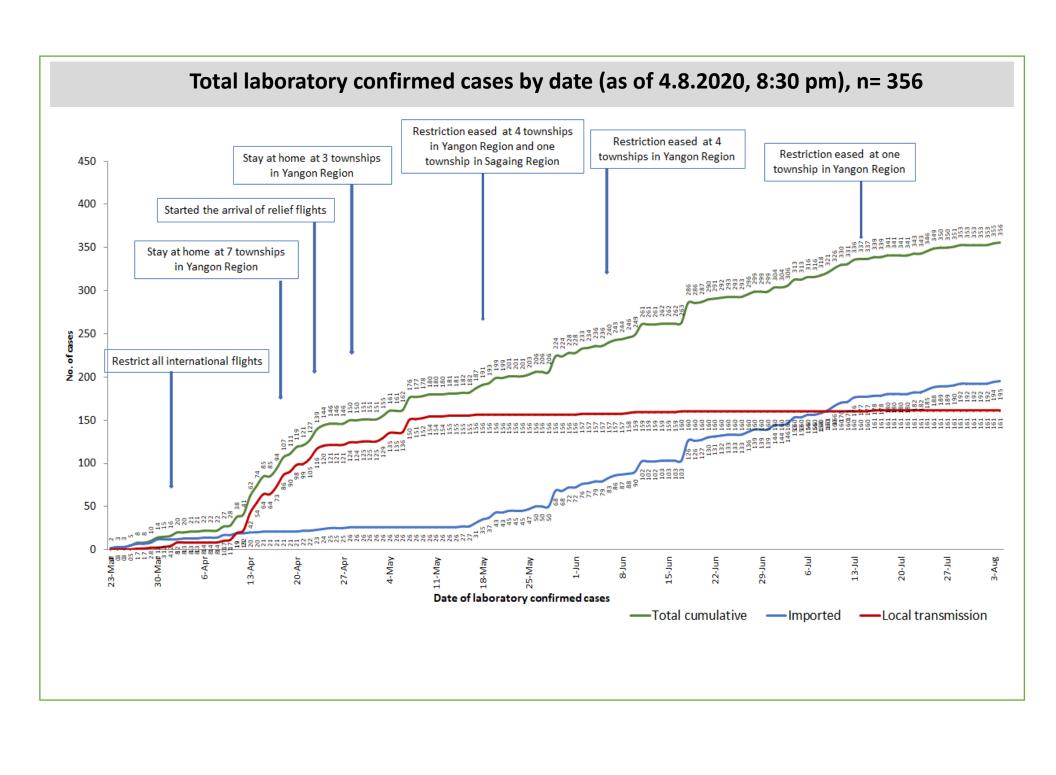
Death 6

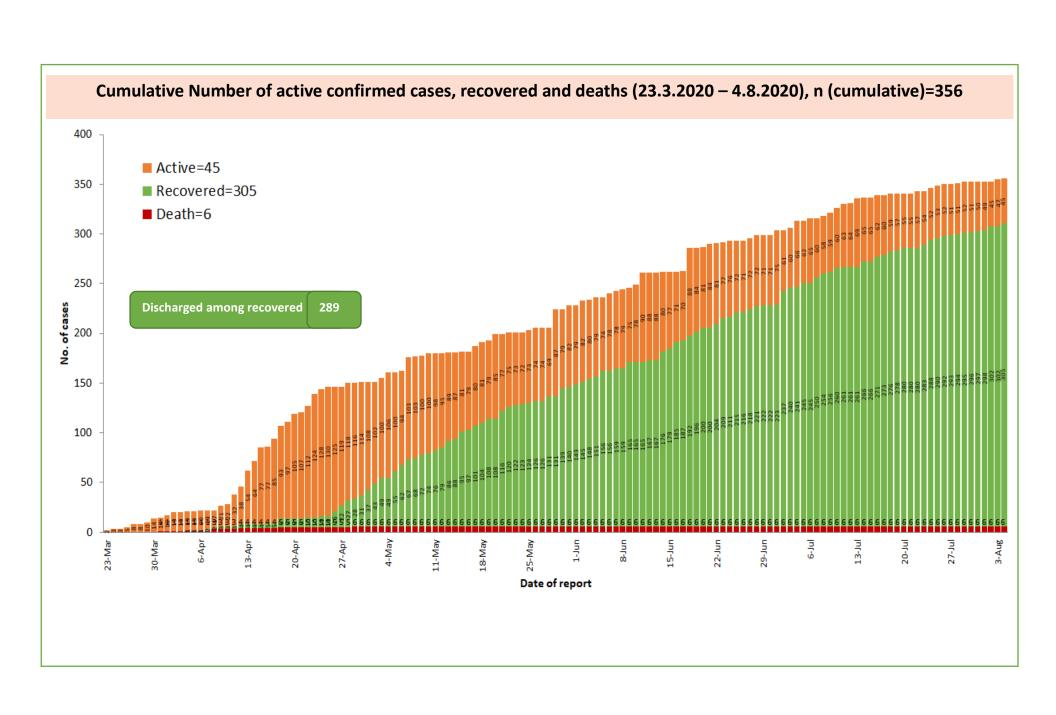
1.6% of Confirmed cases

No	State/Region	COVID –19 Confirmed case	Recovered	Deaths
1	Yangon	252(1 New)	207(3 New)	5
2	Kayin	29	25	-
3	Rakhine	16	16	-
4	Chin	14	11	-
5	Sagaing	9	9	-
6	Bago	9	8	1
7	Shan (South)	4	4	-
8	Mandalay	4	4	-
9	Shan (East)	3	3	-
10	Shan (North)	3	3	-
11	Magway	3	3	-
12	Naypyitaw	2	2	-
13	Ayeyarwaddy	2	2	-
14	Kachin	2	2	-
15	Mon	2 2		-
16	Thanintharyi	2 1		-
17	Kayah	-	-	-
Total		356(1 New)	305(3 New)	6

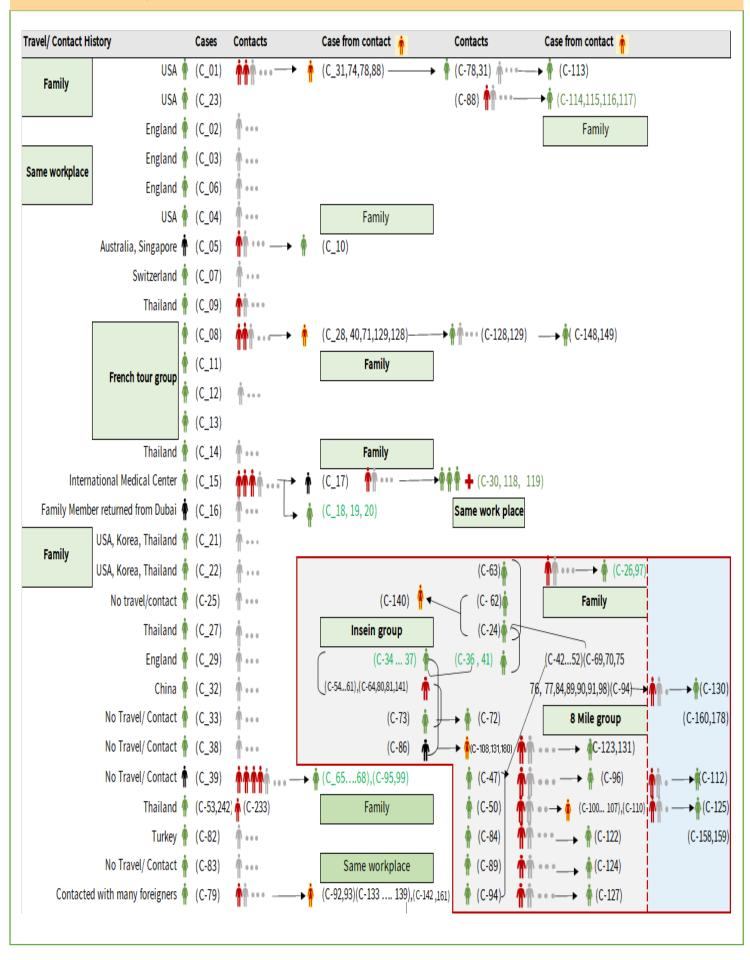




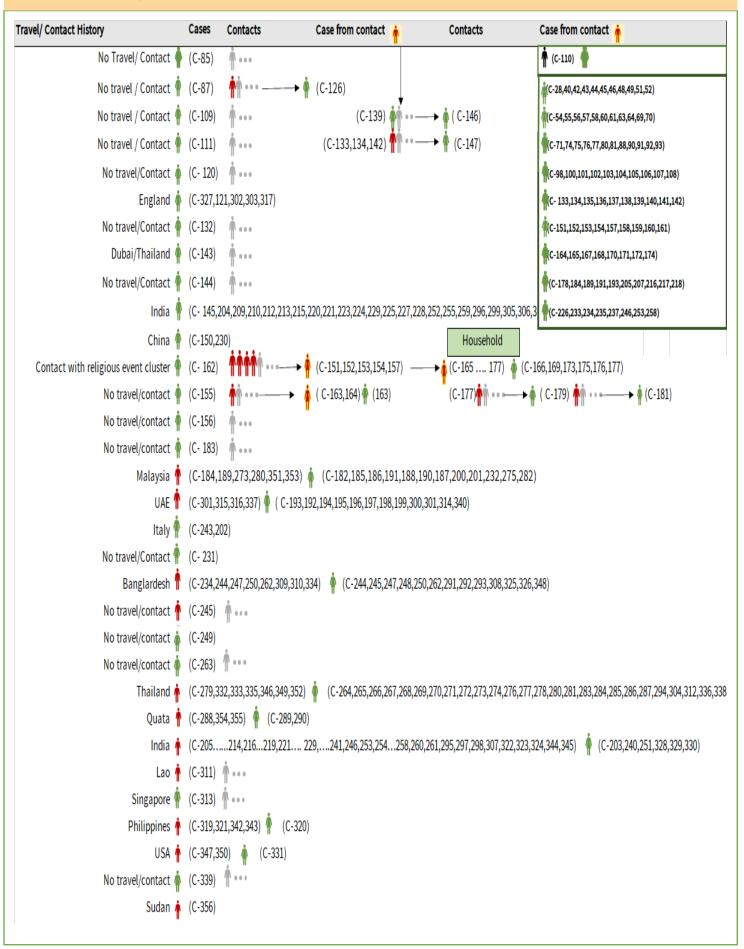




Summary of COVID-19 confirmed cases (as of 4.8.2020), n (contacts)= 5,781



Summary of COVID-19 confirmed cases (as of 4.8.2020), n (contacts)= 5,781



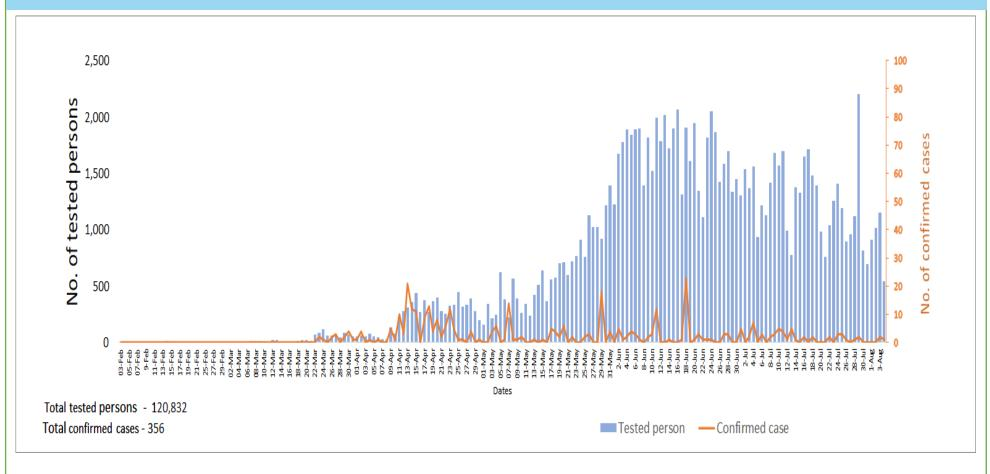
Summary of current situation						
Туре	New (3.8.2020-4.8.2020)	Total (on 4.8.2020)				
Suspected and Person Under Investigation (PUI)	9	123				
Hospital Quarantine	4	44				
Facility Quarantine	1,720	18,313				

Person under Investigation (PUI) by State/Region hospitals (31.1.2020 – 4.8.2020) n= 6,865

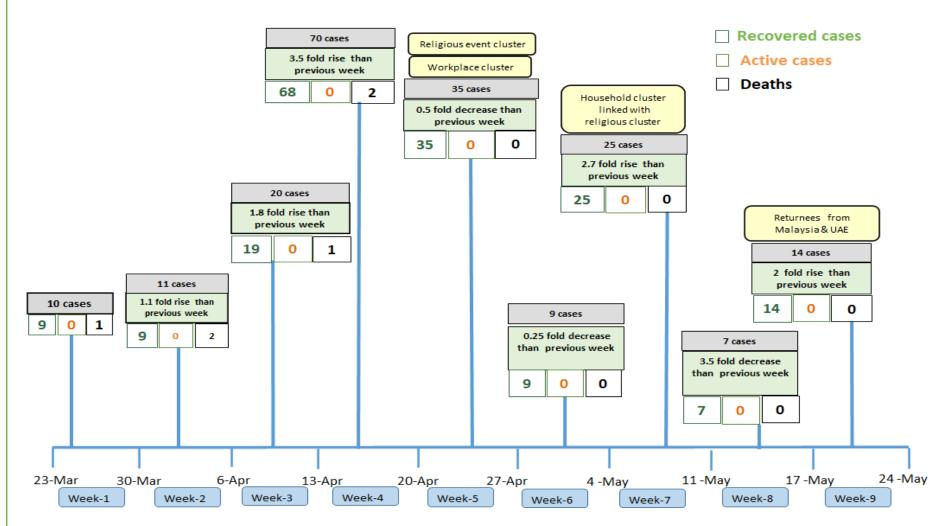
No. of Facility Quarantine sites and Quarantined people on 4.8.2020

No.	State/Region	PUI	No.	State/Region	No. of facilities	Total no. of quarantine
1	Yangon	3429	1	Yangon	57	3756
2	Mandalay	1419	2	Mon	268	2439
3	Kayin	307	3	Bago	213	2194
4	Mon	284	4	Kayin	349	1972
5	Shan (N)	242	5	Tanintharyi	189	1666
6	Magway	219	6	Magway	418	1538
7	Bago	181	7	Sagaing	170	939
8	Shan (E)	126	8	Mandalay	62	770
9	Shan (S)	104	9	Rakhine	247	735
10	Ayeyarwaddy	102	10	Kachin	427	589
11	Sagaing	90	11	Shan South	79	551
12	Kayah	81	12	Ayeyarwaddy	156	539
13	Thanintharyi	75	13	Naypyitaw	1	265
14	Rakhine	69	14	Shan North	270	221
15	Naypyitaw	64	15	Kayah	18	79
16	Kachin	43	16	Chin	18	57
17	Chin	30	17	Shan East	9	3
Total		6,865	Total		2,951	18,313



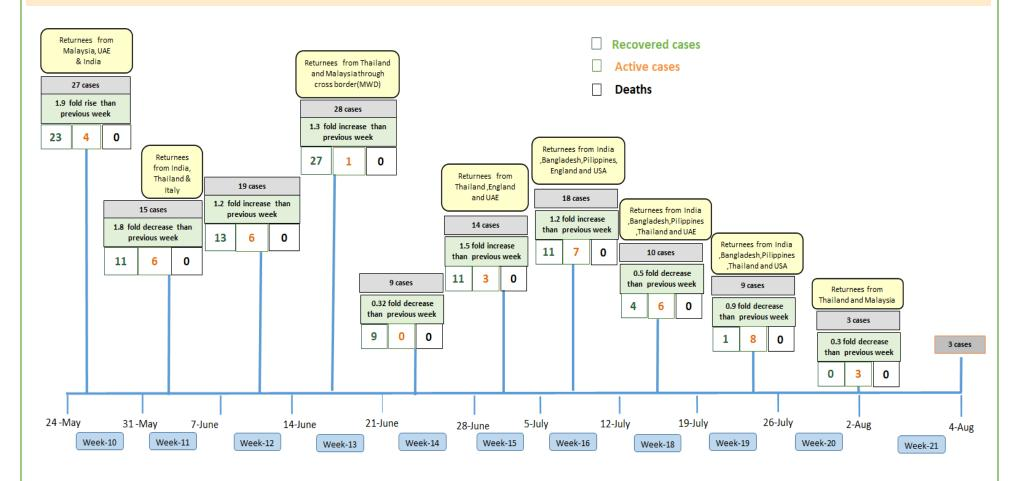


Summary of new confirmed cases detection after first two cases (as of 4.8.2020)



- Confirmed cases were detected as a peak in the 4th week after first confirmed cases due to the religious event cluster.
- Confirmed cases were decreased but still raised than the first 3 weeks due to the religious event cluster and workplace cluster.
- There were an increased in numbers of cases in the 7th week after the first two cases due to the household cluster linked with a religious cluster.
- Confirmed cases were detected by a nearly two-fold rise in the 9th and 10th weeks after the first two cases because of returnees coming back by relief flights.

Summary of new confirmed cases detection after first two cases (as of 3.8.2020)



- Confirmed cases were detected as a peak in the 4th week after first confirmed cases due to the religious event cluster.
- Confirmed cases were decreased but still raised than the first 3 weeks due to the religious event cluster and workplace cluster.
- There were an increased in numbers of cases in the 7th week after the first two cases due to the household cluster linked with a religious cluster.
- Confirmed cases were detected by a nearly two-fold rise in the 9th and 10th weeks after the first two cases because of returnees coming back by relief flights.

Timeline of Preparedness and Response to COVID-19 in Myanmar (as of 4.8.2020)

