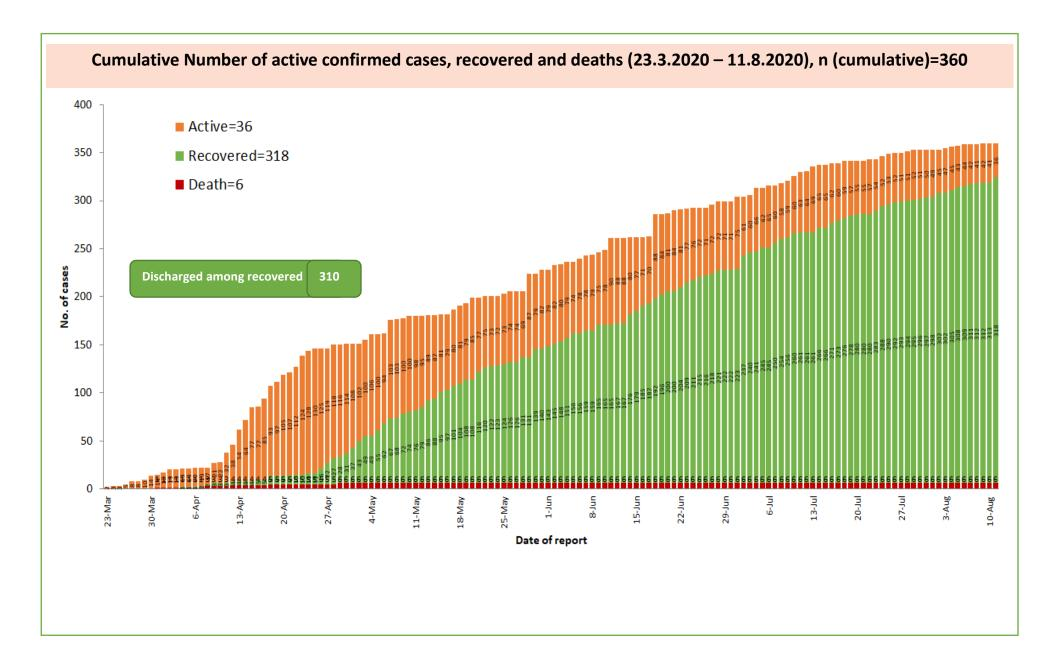
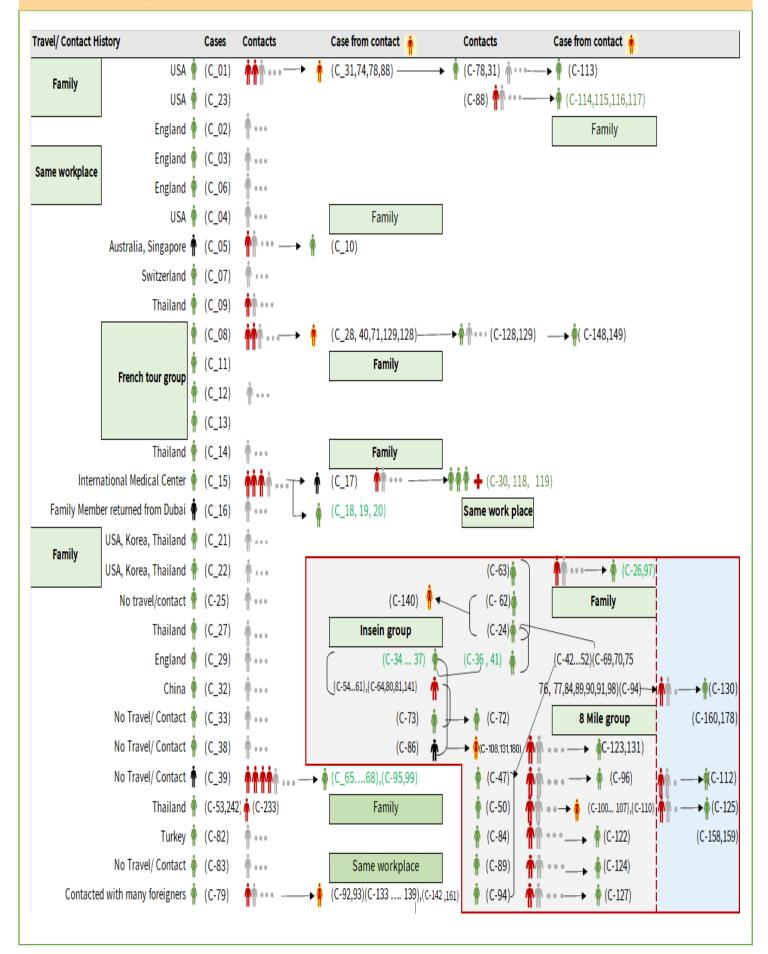
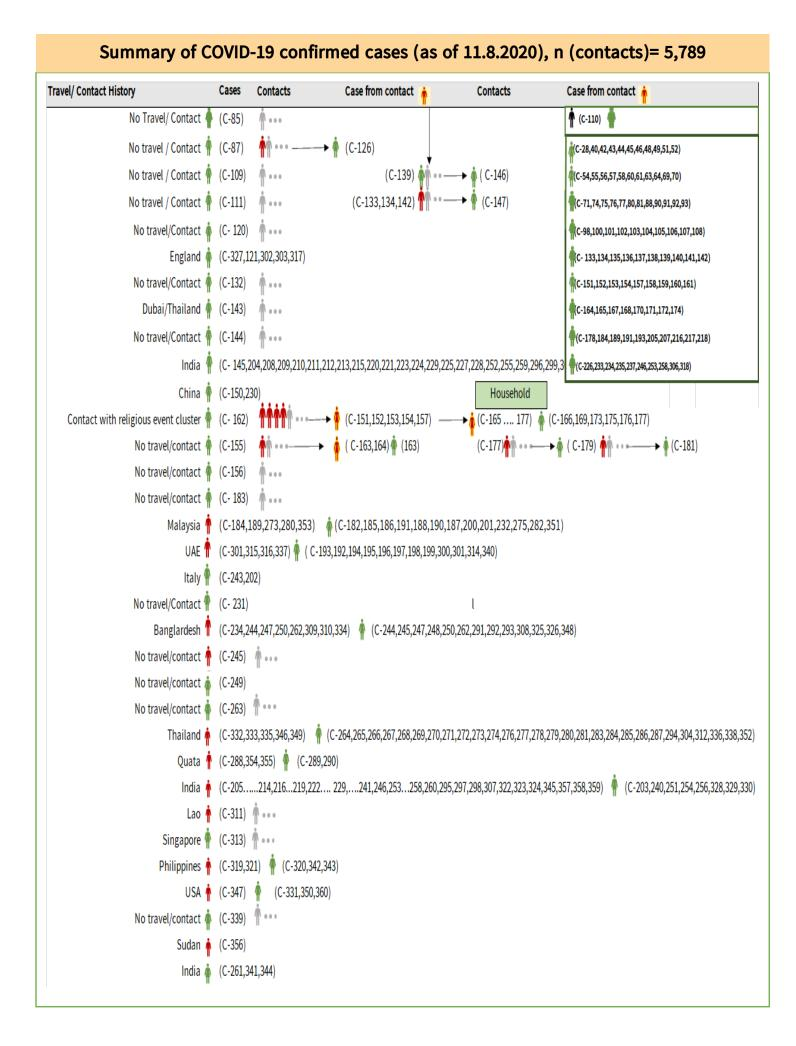


Total laboratory confirmed cases by date (as of 11.8.2020, 8:00 pm), n= 360 Restriction eased at one Restriction eased at 4 townships 450 Restriction eased at 4 township in Yangon Region in Yangon Region and one Stay at home at 3 townships townships in Yangon Region township in Sagaing Region in Yangon Region 400 Started the arrival of relief flights 350 Stay at home at 7 townships in Yangon Region 300 No. of cases 500 500 176 177 177 177 180 181 181 181 181 181 181 193 193 193 193 193 193 193 201 201 201 201 201 201 Restrict all international flights 150 126 127 127 131 132 132 133 133 135 135 135 136 139 139 100 50 14 15 16 20 20 21 20 20 22 22 22 27 27 27 0 23-Mare 88 6-Apr 20-Apr 27-Apr 4-May 11-May 18-May 25-May 1-Jun 8-Jun 15-Jun 22-Jun 13-Jul 27-Jul 3-Aug 10-Aug 30-Mar 13-Apr 29-Jun 6-Jul 20-Jul Date of laboratory confirmed cases -Local transmission — Total cumulative —Imported



Summary of COVID-19 confirmed cases (as of 11.8.2020), n (contacts)= 5,789



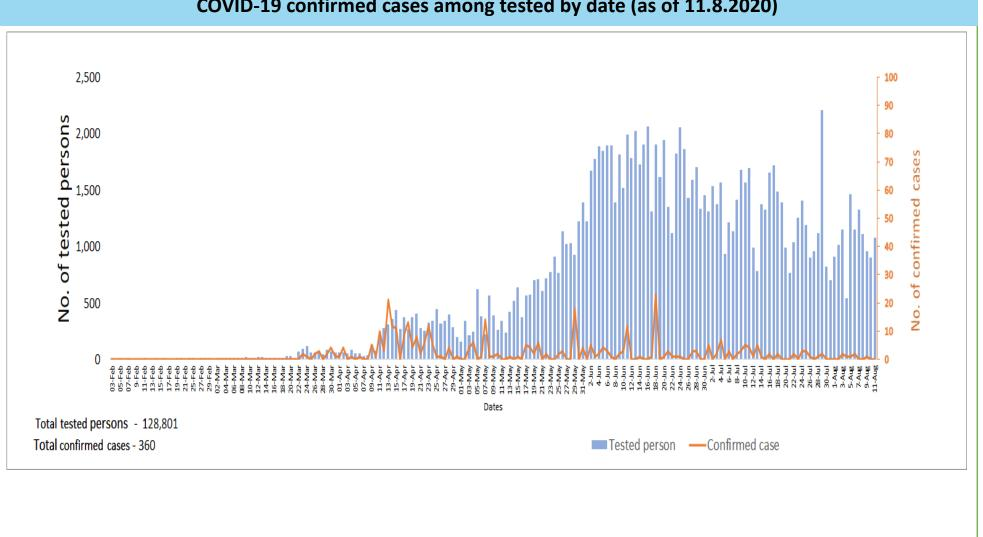


Summary of current situation							
Туре	New (10.8.2020-11.8.2020)	Total (on 11.8.2020)					
Suspected and Person Under Investigation (PUI)	15	121					
Hospital Quarantine	2	34					
Facility Quarantine	1,041	19,657					

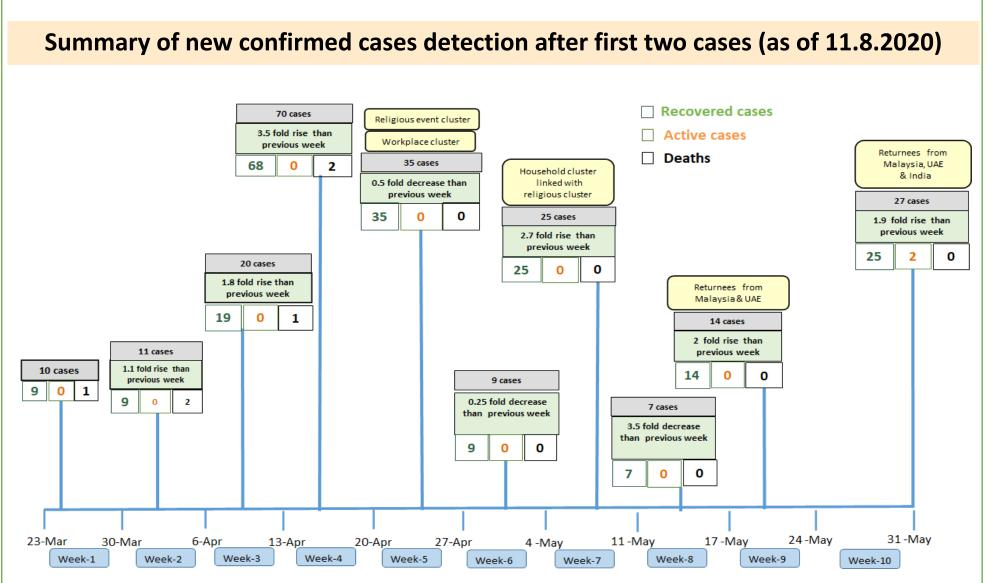
Person under Investigation (PUI) by State/Region hospitals (31.1.2020 – 11.8.2020) n= 6,984

No. of Facility Quarantine sites and Quarantined people on 11.8.2020

No.	State/Region	PUI	No.	State/Region	No. of facilities	Total no. of quarantine
1	Yangon	3477	1	Yangon	63	3912
2	Mandalay	1448	2	Mon	226	2774
3	Kayin	319	3	Bago	201	2623
4	Mon	286	4	Kayin	367	2594
5	Shan (N)	249	5	Tanintharyi	189	1683
6	Magway	222	6	Magway	407	1216
7	Вадо	181	7	Mandalay	62	978
8	Shan (E)	127	8	Sagaing	169	934
9	Shan (S)	104	9	Rakhine	236	668
10	Ayeyarwaddy	102	10	Ayeyarwaddy	150	609
11	Sagaing	90	11	Shan South	85	592
12	Kayah	81	12	Kachin	111	456
13	Thanintharyi	76	13	Naypyitaw	2	324
14	Rakhine	69	14	Kayah	18	92
15	Naypyitaw	65	15	Shan North	268	87
16	Kachin	43	16	Chin	19	71
17	Chin	30	17	Shan East	7	44
	Total	6,984		Total	2,580	19,657



COVID-19 confirmed cases among tested by date (as of 11.8.2020)

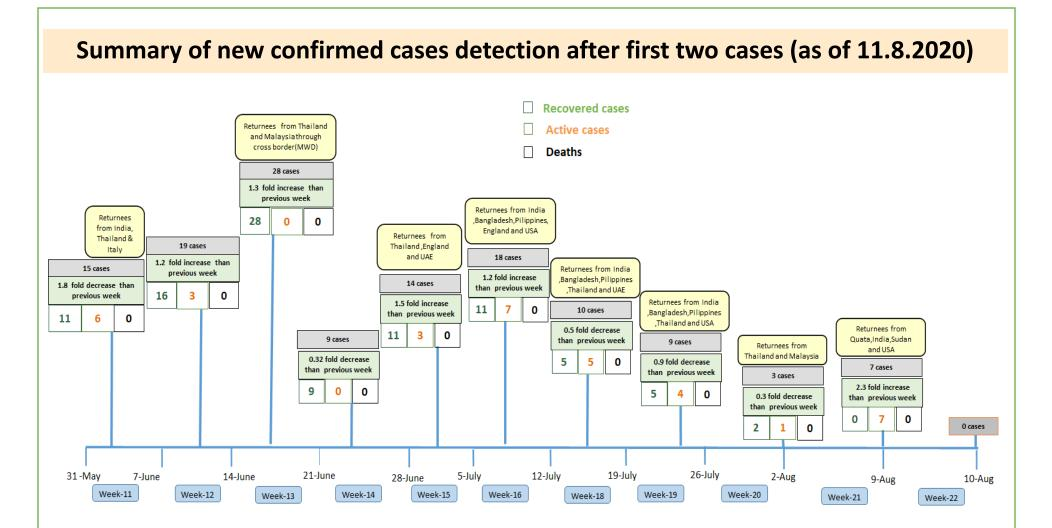


• Confirmed cases were detected as a peak in the 4th week after first confirmed cases due to the religious event cluster.

• Confirmed cases were decreased but still raised than the first 3 weeks due to the religious event cluster and workplace cluster.

• There were an increased in numbers of cases in the 7th week after the first two cases due to the household cluster linked with a religious cluster.

• Confirmed cases were detected by a nearly two-fold rise in the 9th and 10th weeks after the first two cases because of returnees coming back by relief flights.



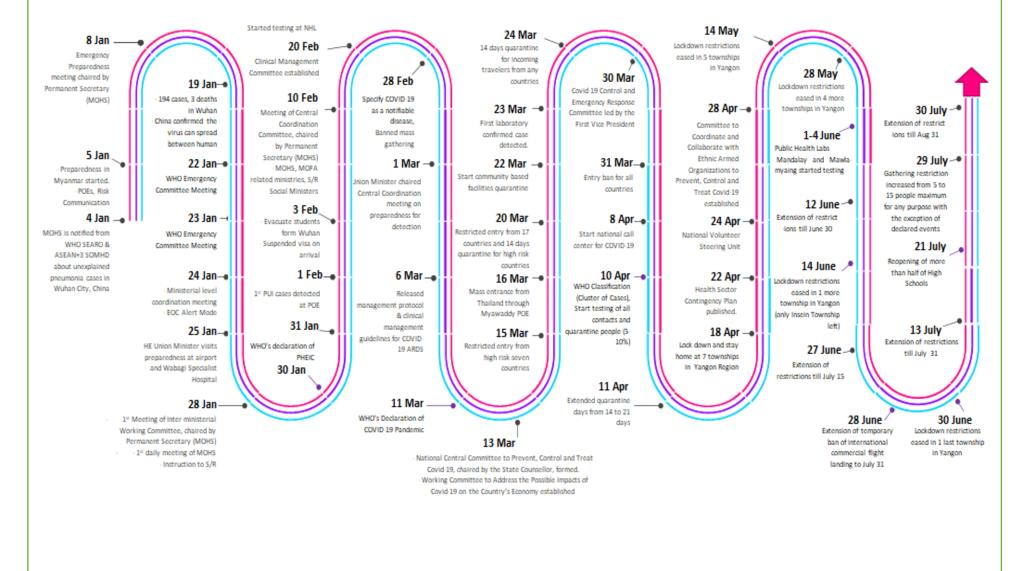
• Confirmed cases were detected as a peak in the 4th week after first confirmed cases due to the religious event cluster.

• Confirmed cases were decreased but still raised than the first 3 weeks due to the religious event cluster and workplace cluster.

• There were an increased in numbers of cases in the 7th week after the first two cases due to the household cluster linked with a religious cluster.

• Confirmed cases were detected by a nearly two-fold rise in the 9th and 10th weeks after the first two cases because of returnees coming back by relief flights.





Data source - CEU, DMS, NHL, PHL (MDY and MLM), DMR, DSGH, State and Region Health Departments

Hotline Number- 0673 420 268