

Ministry of Health and Sports (Myanmar) Department of Public Health Central Epidemiology Unit

(17 May 2020)

Situation Report - 40

Coronavirus Disease 2019 (COVID-19)

Data as reported by States and Regions by 10:00 PM MST 16 May 2020

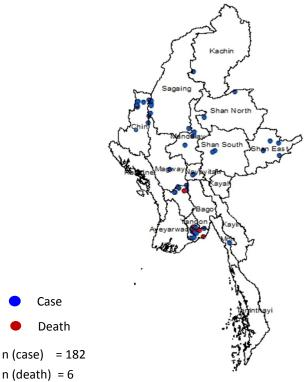
Global Situation

(according to WHO situation report - 117, data as of 14:30 MST 16 May 2020)

Confirmed cases	Deaths
4,425,485	302,059

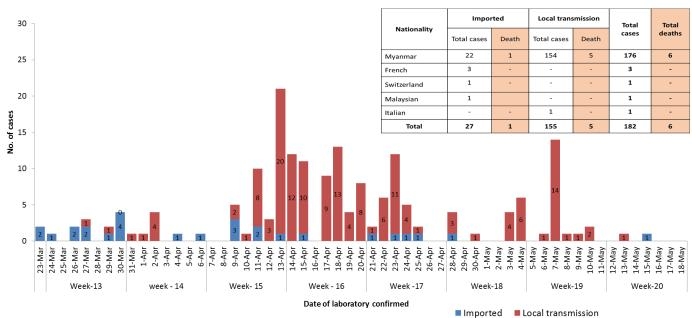
Myanmar

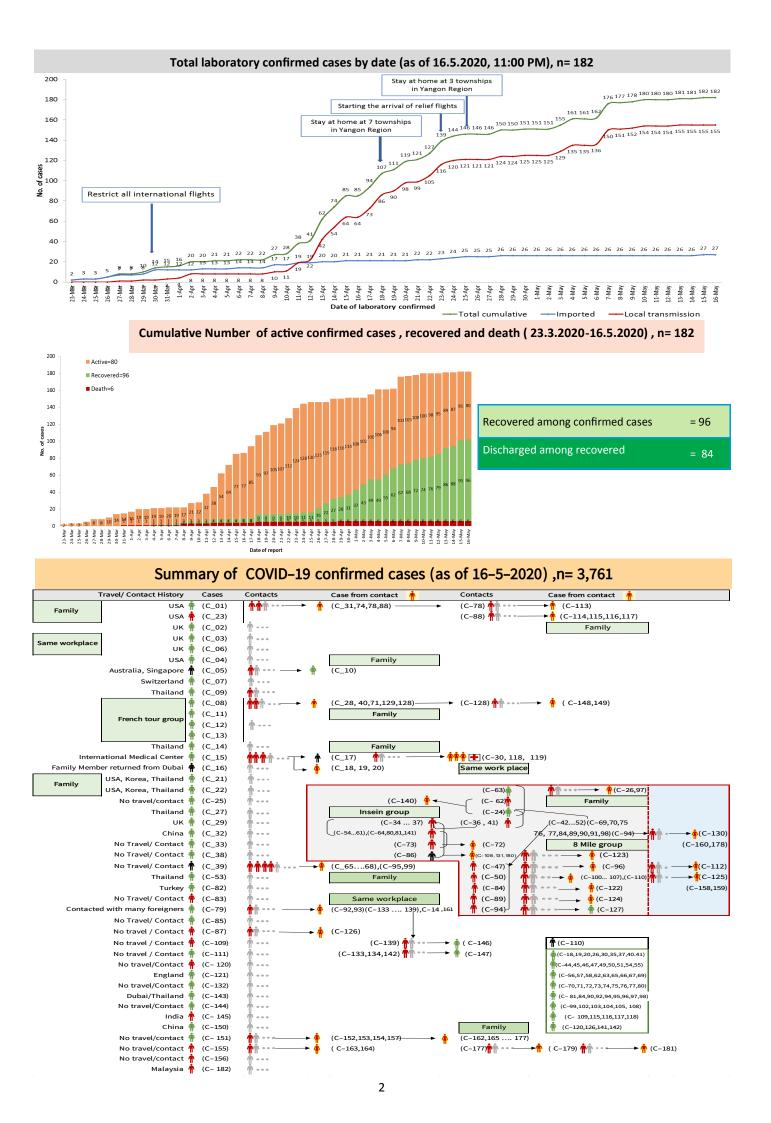
Map showing COVID-19 laboratory confirmed cases



Total tested Specimen for COVID-19 (as of 16-5-2020, 10:00 PM)							
13,999							
Negative Pos		sitive Rec		overed	Deaths		
13,817		1	182		96	6	
No.	State/Region		COVID –19 Confirmed case		Recovered	l Deaths	
1.	Yangon		146		74 (1 new) 5	
2.	Bago		7		4	1	
3.	Sagaing		7		4	-	
4.	Chin		7		2	-	
5.	Shan(East)		3		2		
6.	Mandalay		3		3	-	
7.	Shan(South)		2		2	-	
8.	Shan(North)		2		1		
9.	Naypyitaw		2		1	-	
10.	Mon		1		1	-	
11.	Magway		1		1	-	
12.	Kachin		1		1		
13.	Kayar		-		-	-	
14.	Rakhine		-		-	-	
15.	Ayeyarwaddy		-		-	-	
16.	. Kayin		-		-	-	
17.	7. Thanintharyi		-		-	-	
	Total			182		6	

COVID-19 confirmed cases by date of laboratory confirmation (as of 16-5-2020,11:00 PM) n=182





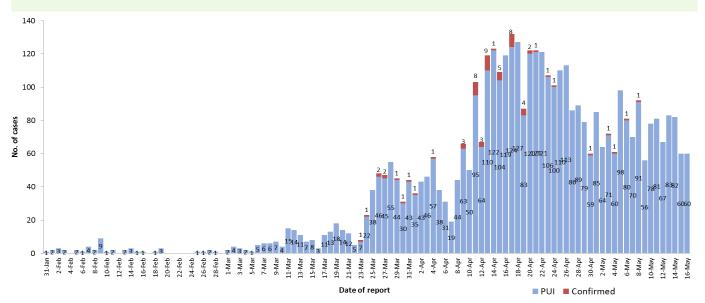
Summary of situation (15.5.2020 – 16.5.2020)					
Туре	New	Total (as of 16.5.2020)			
Suspected and Person Under Investigation (PUI)	60	4,268			
Hospital Quarantine	5	66			
Facility Quarantine	2,267	60,030			

Person under Investigation (PUI) by State/Region hospitals (31.1.2020 – 16.5.2020) n= 4268

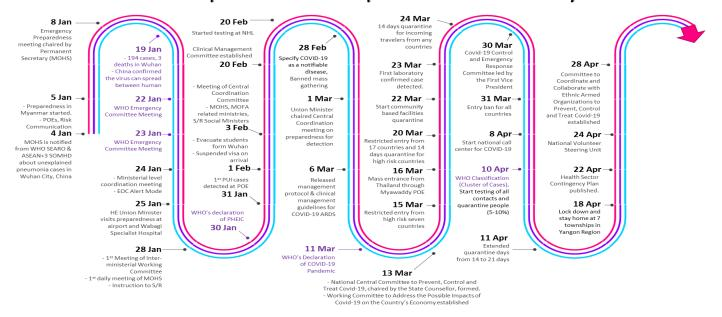
Summary of Facility Quarantine List (as of 16.5.2020)

No.	State/Region Yangon	PUI 2,183	No.	State/Region	No. of facilities	Total no. of quarantine people
2.	Mandalay	736	1. Magway		2,745	11,323
3.	Shan (N)	168	2.	Sagaing	2,743	10,095
4.	Bago	165	3.	Ayeyarwaddy	1,689	7,477
5.	Mon	152	4.	Mandalay	1,200	7,230
6.	Magway	140	5.	Kachin	591	6,757
7.	Kayin	139	6.	Rakhine	574	3,799
8.	Ayeyarwaddy	90	7.	Bago	529	3,234
9	Shan (E)	89	8.	Shan (N)	339	2,660
10.	Shan (S)	74	9	Yangon	48	2,054
11.	Sagaing	73	10.	Naypyitaw	19	1,139
			11.	Shan(S)	114	1,045
12.	Kayah	63	12.	Tanintharyi	134	986
13.	Naypyitaw	58	13.	Shan (E)	39	658
14.	Tanintharyi	48	14.	Kayin	128	639
15.	Rakhine	46	15.	Chin	34	408
16.	Kachin	26	16.	Mon	36	332
17.	Chin	18	17.	Kayah	18	194
	Total	4,268		Total	10,313	60,030

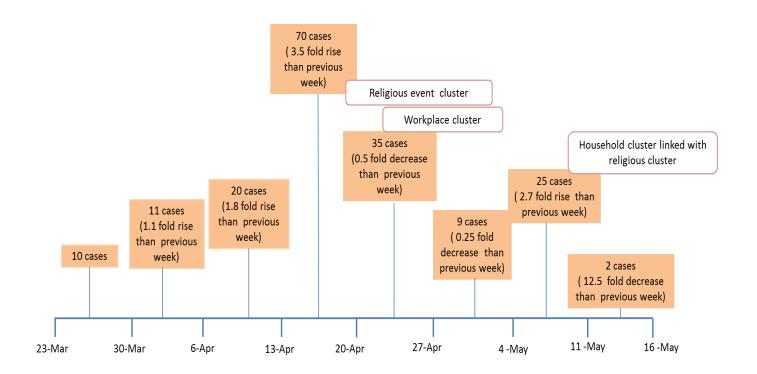
COVID-19 laboratory confirmed cases among PUI (31.1.2020-16.5.2020), n(PUI)= 4268, n(confirmed)=62



Timeline of Preparedness and Response to COVID-19 in Myanmar



Summary of new confirmed cases detection after first cases (as of 16.5.2020)



- Confirmed cases were detected as peak in the 4 th week after first confirmed cases due to religious event cluster.
- Confirmed cases were decreased but still rise other than first 3 weeks due to religious event cluster and workplace cluster.
- During week 7 after first cases, confirmed cases were raised again due to household cluster linked with religious cluster.