

Ministry of Health and Sports (Myanmar) Department of Public Health Central Epidemiology Unit

(8 June 2020)

Situation Report - 62


Coronavirus Disease 2019 (COVID-19)

Data as reported by States and Regions by 12:00PM MST 7 June 2020

Global Situation (WHO situation report - 139) data as of 14:30 MST 7 June 2020 Confirmed cases 6,799,713

Deaths 397,388

Case Fatality Rate 5.8 %



Myanmar Situation

Total tested 39,211

Confirmed cases 243

Negative 38,968

Recovered
159
65.4 % of confirmed cases

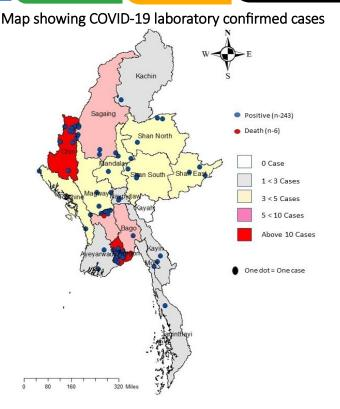
Active 78
.0% of confirmed cases

Death

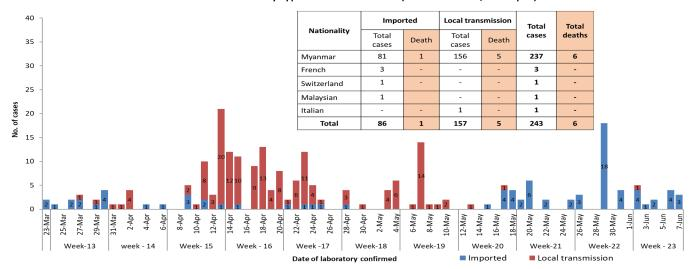
6

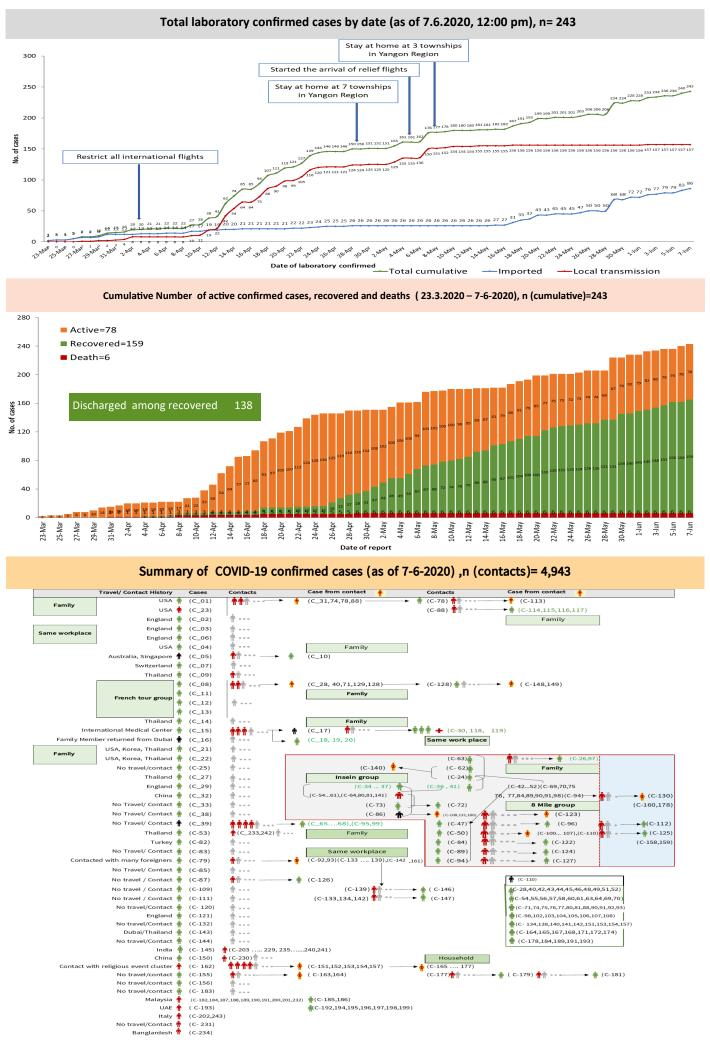
2.4% of confirmed cases

No.	State/Region	COVID –19 Confirmed case	Recovered	Deaths
1.	Yangon	189 (2 New)	124 (3 New)	5
2.	Chin	10	3	-
3.	Sagaing	9	9 7	
4.	Bago	8	6	1
5.	Shan(East)	3	3	
6.	Mandalay	3	3	-
7.	Shan(South)	3	2	-
8.	Shan(North)	3	2	
9.	Rakhine	3	-	-
10.	Magway	3 (1 New)	2	-
11.	Naypyitaw	2	2	-
12.	Kayin	2	1	-
13.	Ayeyarwaddy	2	1	
14.	Mon	1	1 1	
15.	Kachin	1 1		-
16.	Thanintharyi	1	1	-
17.	Kayah	-	-	-
Total		243 (3 new)	159 (3 New)	6



COVID-19 confirmed cases by types of transmissions (as of 7-6-2020,12:00 pm) n=243



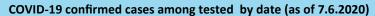


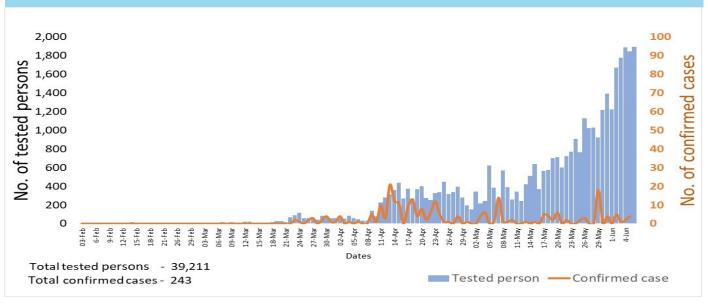
Summary of current situation							
Туре	New (6.6.2020 -7.6.2020)	Total (on 7.6.2020)					
Suspected and Person Under Investigation (PUI)	43	279					
Hospital Quarantine	7	117					
Facility Quarantine	2,206	48,255					

Person under Investigation (PUI) by State/Region hospitals (31.1.2020 – 7.6.2020) n= 5,333


No. of Facility Quarantine sites and Quarantined people on 7.6.2020

No.	State/Region	PUI		Charles (Danier	No. of Continue	Total no. of quaran-
1.	Yangon	2,757	No.	State/Region	No. of facilities	tine
2.	Mandalay	976	1.	Magway	2,866	9,968
3.	Mon	199	2.	Bago	528	6,163
4.	Shan(N)	190	3.	Kachin	721	4,930
5.	Kayin	185	4.	Sagaing	1,856	3,633
6.	Bago	175	5.	Kayin	642	3,410
7.	Magway	175	6.	Mandalay	441	3,247
8.	Shan (E)	110	7.	Rakhine	631	3,057
9	Ayeyarwaddy	99	8.	Yangon	80	2,735
10.	Shan(S)	92	9	Mon	143	2,580
11.	Sagaing	79	10.	Ayeyarwaddy	719	2,451
12.	Kayah	74	11.	Shan North	421	1,797
13.	Rakhine	61	12.	Shan S	116	1,320
			13.	Naypyitaw	19	1,243
14.	Naypyitaw	60	14.	Tanintharyi	189	1124
15.	Thanintharyi	52	15.	Kayah	18	227
16.	Kachin	28	16.	Chin	38	226
17.	Chin	21	17.	Shan East	11	144
Total		5,333	Total		9,439	48,255

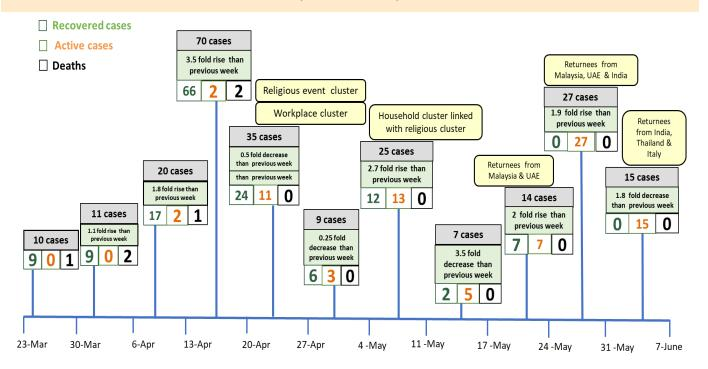




Timeline of Preparedness and Response to COVID-19 in Myanmar (as of 7.6.2020)



Summary of new confirmed cases detection after first two cases (as of 7.6.2020)



- Confirmed cases were detected as peak in the 4th week after first confirmed cases due to religious event cluster.
- Confirmed cases were decreased but still raised than the first 3 weeks due to religious event cluster and workplace cluster.
- There were an increased in numbers of cases in the 7th week after the first two cases due to household cluster linked with religious cluster.
- Confirmed cases were detected by nearly two fold rise in the 9th and 10th weeks after first two cases because of returnees coming back by relief flights.