

Ministry of Health and Sports (Myanmar) Department of Public Health Central Epidemiology Unit

(24 August 2020)

Coronavirus Disease 2019 (COVID-19)

Situation Report - 139

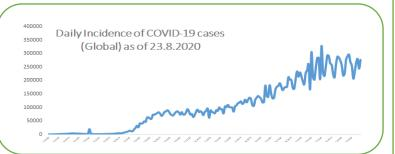
Data as reported by States and Regions by 9:30 PM MST 23 August 2020

WHO Coronavirus Disease (COVID-19) Dashboard data as of 12:48 PM CEST 23 August 2020

Confirmed cases 23,057,288

Deaths 800,906

Case Fatality Rate
3.5 %



Myanmar Situation

Total Tested

146,037

Confirmed Cases 463

Negative **145,574**

Recovered 341

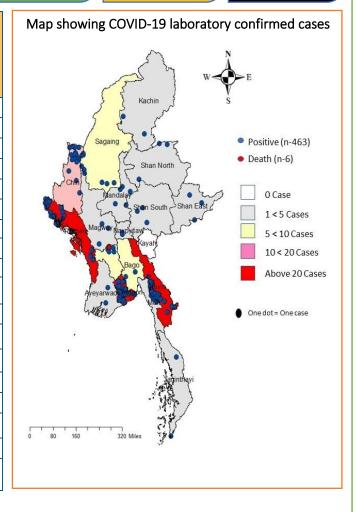
73.7% of Confirmed cases

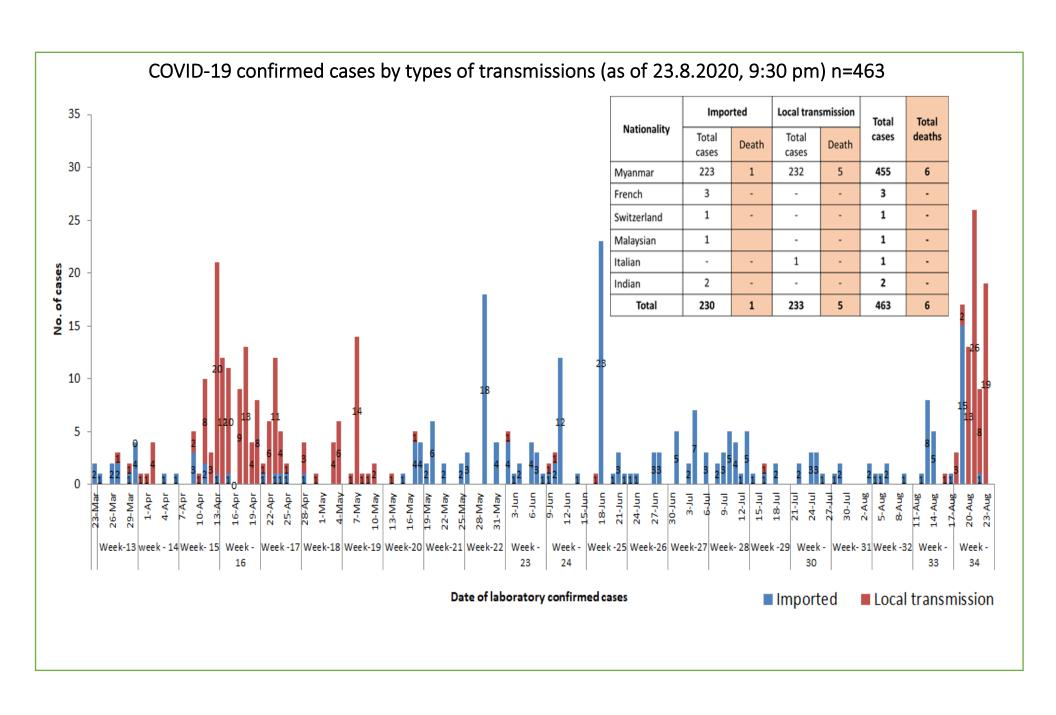
Active 116

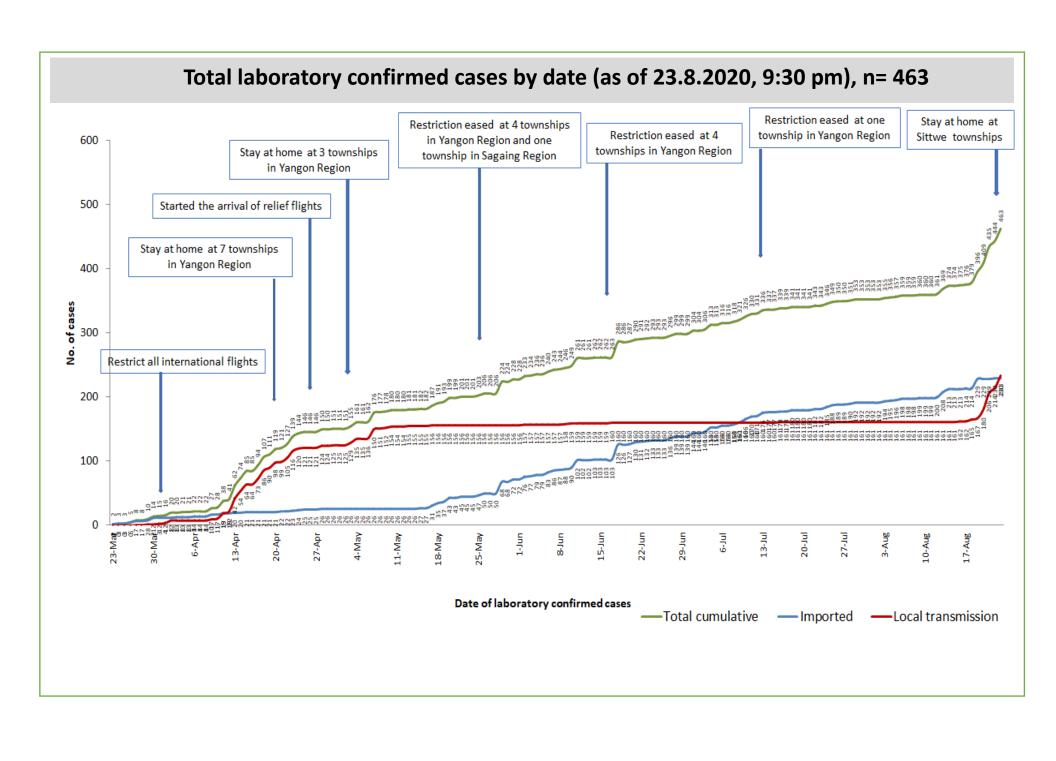
25% of Confirmed cases Death 6

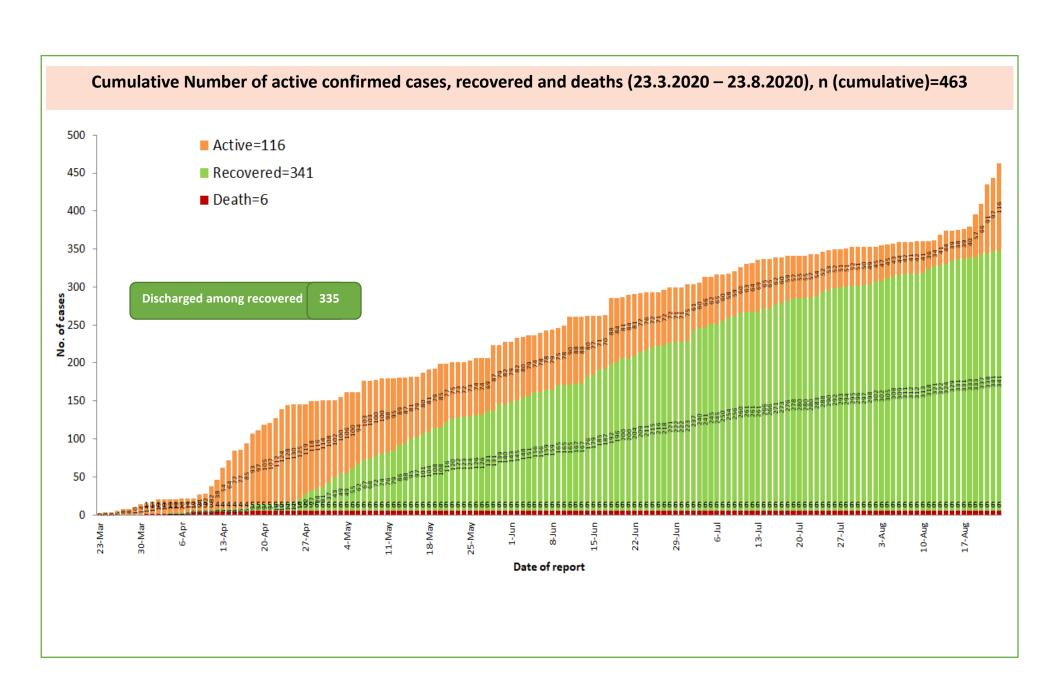
1.3% of Confirmed cases

No	State/Region	COVID –19 Confirmed case	onfirmed Recovered	
1	Yangon	283 239		5
2	Rakhine	88(19 New) 16		-
3	Kayin	29 29		-
4	Chin	18	3	-
5	Sagaing	9	9	-
6	Bago	9	8	1
7	Shan (South)	4	4	-
8	Mandalay	4	4	-
9	Shan (East)	3	3	-
10	Shan (North)	3	3	-
11	Magway	3	3	-
12	Naypyitaw	2	2	-
13	Ayeyarwaddy	2	2	-
14	Kachin	2	2	-
15	Mon	2	2	-
16	Thanintharyi	2 2		-
17	Kayah	-		
Total		463(19 New)	341	6

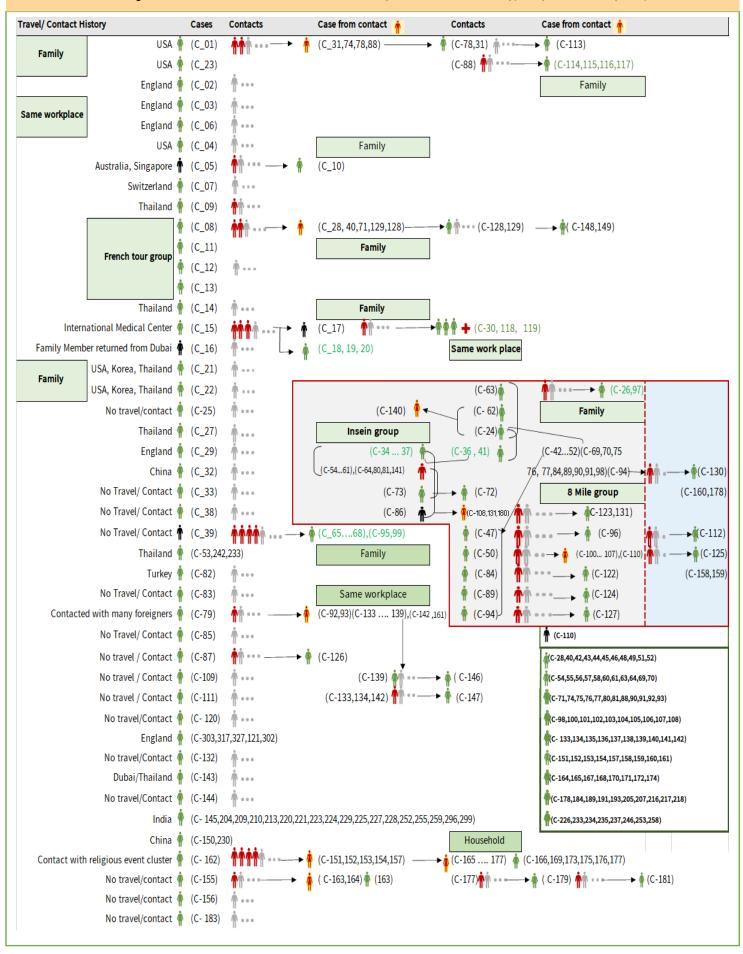




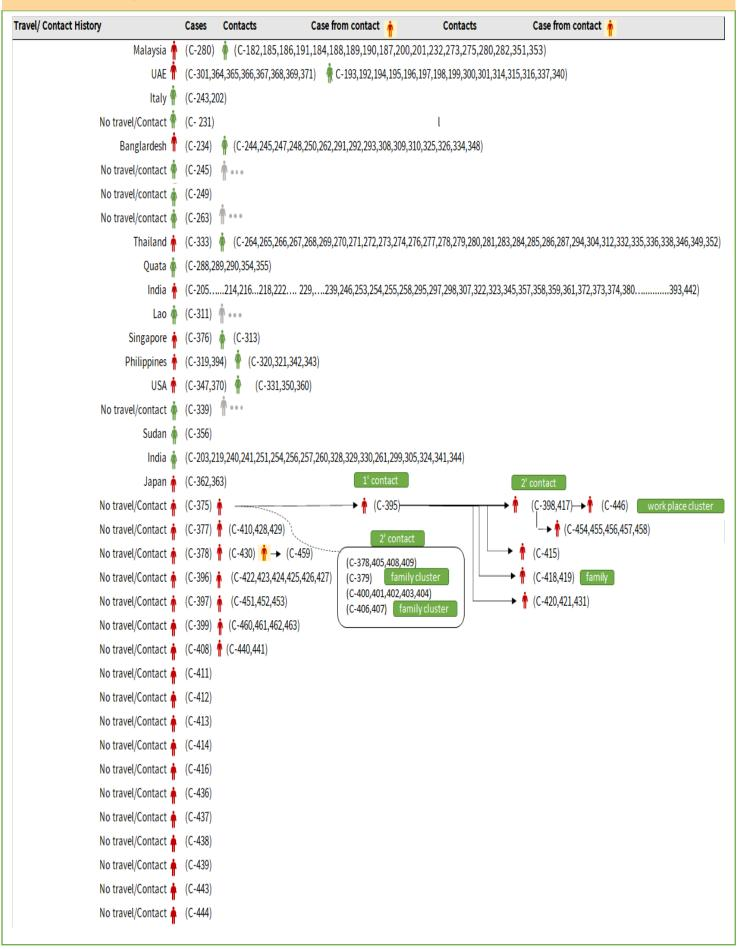




Summary of COVID-19 confirmed cases (as of 23.8.2020), n (contacts)= 5,941



Summary of COVID-19 confirmed cases (as of 23.8.2020), n (contacts)= 5,941



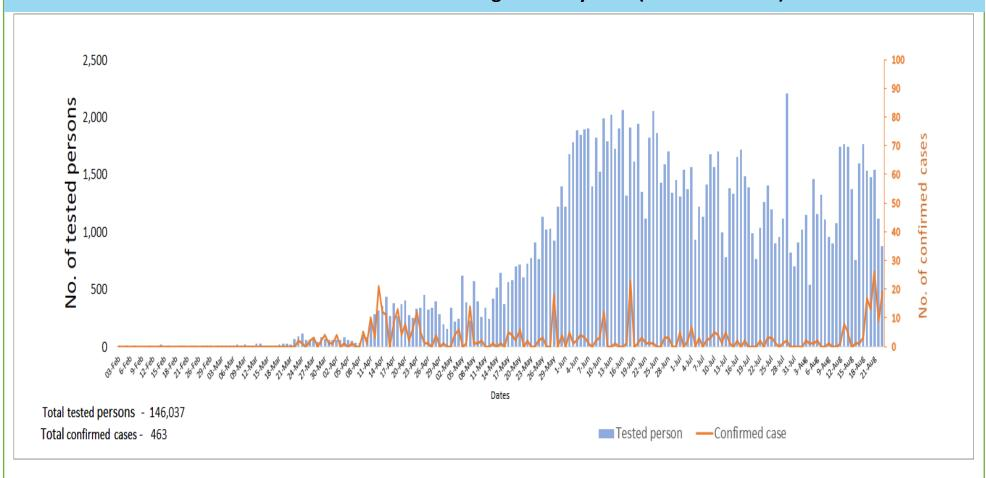
Summary of current situation						
Туре	New (22.8.2020-23.8.2020)	Total (on 23.8.2020)				
Suspected and Person Under Investigation (PUI)	23	173				
Hospital Quarantine	1	37				
Facility Quarantine	1,077	19,947				

Person under Investigation (PUI) by State/Region hospitals (31.1.2020 – 23.8.2020) n= 7,280

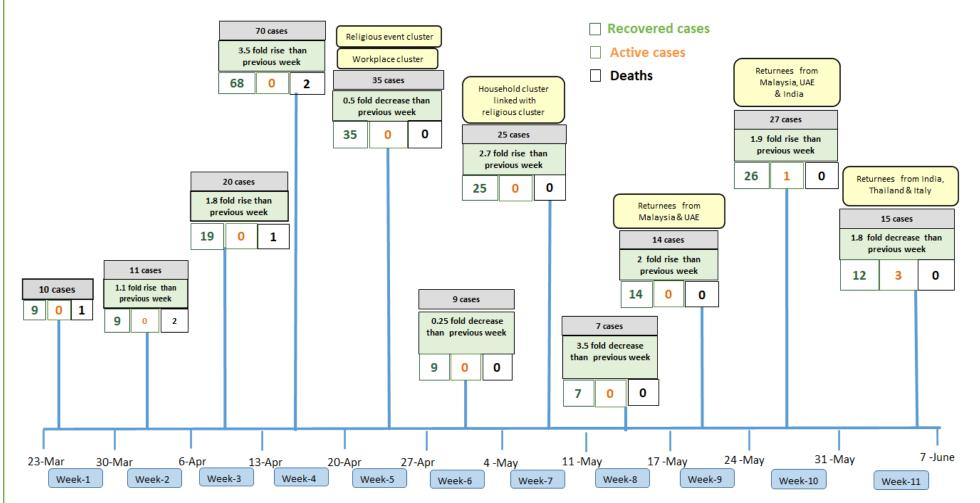
No. of Facility Quarantine sites and Quarantined people on 23.8.2020

No.	State/Region	PUI	No.	State/Region	No. of facilities	Total no. of quarantine
1	Yangon	3589	1	Yangon	67	4478
2	Mandalay	1496	2	Mon	279	2860
3	Kayin	354	3	Kayin	456	2370
4	Mon	291	4	Bago	180	2284
5	Shan (N)	258	5	Tanintharyi	189	1741
6	Magway	229	6	Magway	407	1216
7	Bago	181	7	Mandalay	71	1043
8	Shan (E)	130	8	Rakhine	244	909
9	Shan (S)	106	9	Sagaing	168	851
10	Ayeyarwaddy	104	10	Ayeyarwaddy	74	532
11	Sagaing	91	11	Kachin	85	482
12	Rakhine	81	12	Shan South	80	472
13	Thanintharyi	81	13	Naypyitaw	3	292
14	Kayah	83	14	Shan North	255	213
15	Naypyitaw	65	15	Kayah	18	93
16	Kachin	43	16	Chin	20	60
17	Chin	30	17	Shan East	7	51
Total		7,280	Total		2,603	19,947



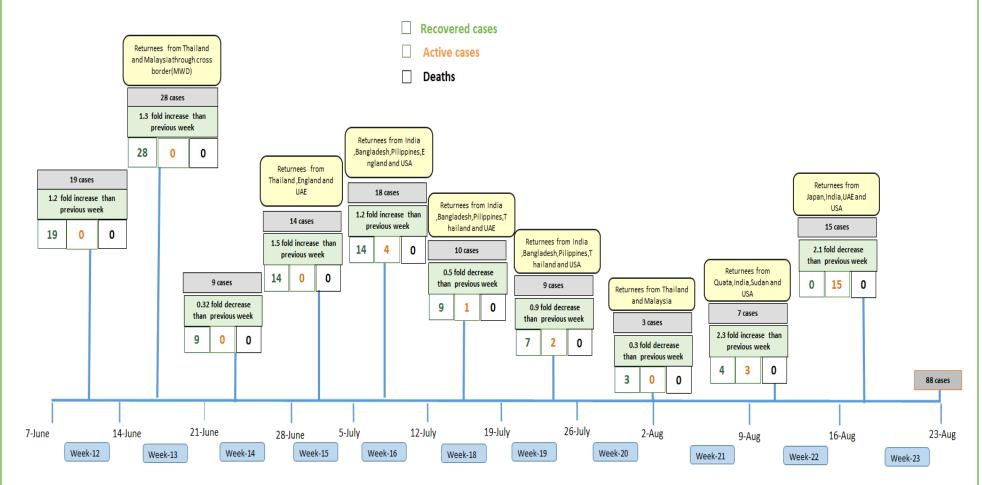


Summary of new confirmed cases detection after first two cases (as of 23.8.2020)



- Confirmed cases were detected as a peak in the 4th week after first confirmed cases due to the religious event cluster.
- Confirmed cases were decreased but still raised than the first 3 weeks due to the religious event cluster and workplace cluster.
- There were an increased in numbers of cases in the 7th week after the first two cases due to the household cluster linked with a religious cluster.
- Confirmed cases were detected by a nearly two-fold rise in the 9th and 10th weeks after the first two cases because of returnees coming back by relief flights.

Summary of new confirmed cases detection after first two cases (as of 23.8.2020)



- Confirmed cases were detected as a peak in the 4th week after first confirmed cases due to the religious event cluster.
- Confirmed cases were decreased but still raised than the first 3 weeks due to the religious event cluster and workplace cluster.
- There were an increased in numbers of cases in the 7th week after the first two cases due to the household cluster linked with a religious cluster.
- Confirmed cases were detected by a nearly two-fold rise in the 9th and 10th weeks after the first two cases because of returnees coming back by relief flights.



